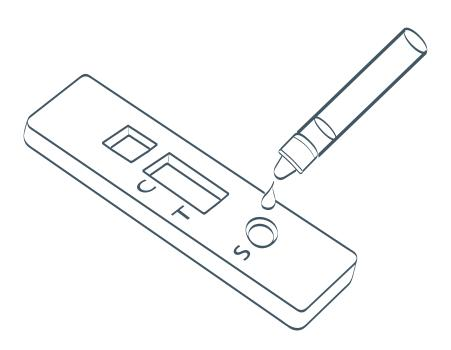


# A guide for healthcare staff self-testing for coronavirus using a Lateral Flow Device (LFD)



This guide will help you remain well at work and keep your patients safe. This test is suitable for healthcare workers.

### About this test kit

This test is part of the government's response to the pandemic and its commitment to controlling infection and supporting our healthcare staff. Please follow this information leaflet that has been specifically designed to support this, rather than the technical instructions that are included in the box from the original manufacturer.

### **Overview**

Here is a quick checklist for how to use the COVID-19 LFD tests. It is really important that you follow these steps in the correct order.

You should test yourself twice a week, every 3 to 4 days, to fit your shift pattern — for example, every Monday and Thursday or Wednesday and Sunday.

- Prepare your test area and unpack your equipment
- Take your swab sample (nasal swab only)
- Process your sample and wait 30 minutes
- Read your result
- Report your result
- Safely dispose of test equipment

Remember, store the test kit at room temperature – not in direct sunlight and not in a fridge or freezer. Keep the test kit away from children.

If you receive a positive test, you must immediately report the result to your organisation, either via your occupational health department, line manager or as per local guidelines.

You will be asked to take a confirmatory PCR test; you and your household should self-isolate according to HM Government Guidelines until the result of that test is known.

If your PCR test is positive you DO NOT need to self-test using the LFD for 90 days, from the date you became positive.

### Before you start



**Read the instructions carefully.** Taking the test may feel a little uncomfortable and unusual for most people.

You can see a demonstration of how to take the test by watching this video: <a href="https://learninghub.nhs.uk/self-swab">https://learninghub.nhs.uk/self-swab</a>

Wash your hands thoroughly for 20 seconds, using soap and warm water. This is so that you do not contaminate the test kit. Now dry your hands.

Clean and dry a flat surface, where you will take the test. Unpack the sealed test equipment for one test and place onto the clean flat surface.

Check your contents. Ensure that the test device (called 'antigen test cartridge'), swab and extraction solution are not damaged, broken or out of date. Use the test kit checklist to make sure you have everything. Use a clean, one inch deep lid or other small container (e.g. clean egg cup) to keep the extraction tube upright and prevent spillage.



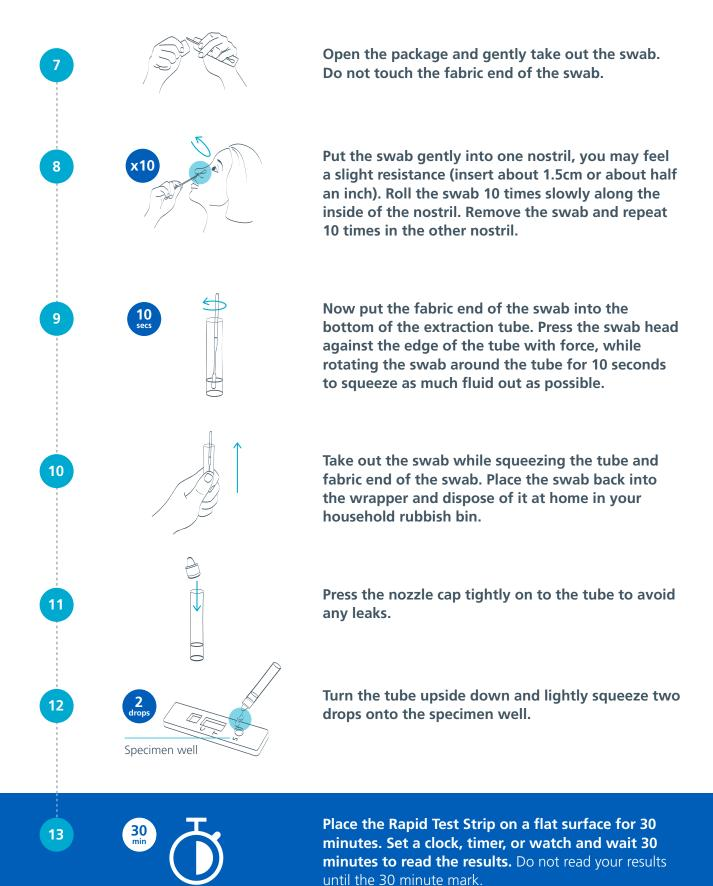
Make a note of the lot number on the Record of Testing sheet at the back of this instruction guide. You can find the lot number on the outer package of the device.

**Something damaged/broken/missing?** If you have difficulties using the kit, if something breaks or is damaged in use or if you have concerns about the performance of the test, report these issues to the NHS organisation that provided you with the kit. Any problems or concerns with this device can also be reported to MHRA <a href="https://coronavirus-yellowcard.mhra.gov.uk/about">https://coronavirus-yellowcard.mhra.gov.uk/about</a>

### Prepare your test

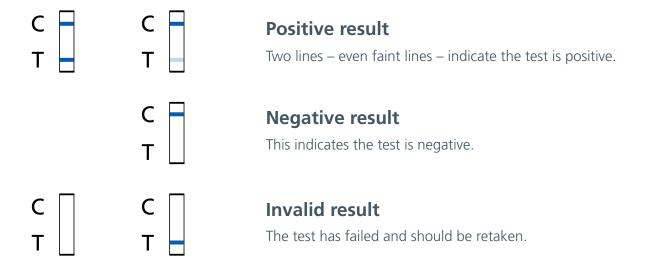


### Take your swab sample



### **Reading your results**

Leave your test for the full development time to get an accurate result. Do not read your results until **30 minutes**. If the test device is left to develop longer you may receive a false positive result and you will need to repeat the test.



# Reporting your results

### If your test result is positive

You must immediately report your positive test results to your organisation – either via your occupational health department, line manager or as per local guidelines. Your NHS organisation will provide you with information on where you need to go to have a confirmatory PCR test.

Until the results of this test are known, you and your household should self-isolate according to HM Government Guidelines.

If your PCR test is positive you DO NOT need to self-test using the LFD for 90 days, from the date you became positive.

You must also record your positive test results on the report sheet at the end of this document.

**If your test result is negative:** Record the information on the report sheet at the end of this document or one provided by your organisation. If you have coronavirus (COVID-19) symptoms please refer to NHS guidance online **nhs.uk/conditions/coronavirus-COVID-19** as this test may miss some positive cases.

**If your test result is invalid:** Record the information on the report sheet at the end of this document or one provided by your organisation. Repeat the test with a new test kit.

## Disposing of your test

Carefully dispose of the test device and equipment in your household rubbish.

Disposal advice may be subject to change based upon future waste disposal guidance.

# Need more help?

If you need more help using the LFD test kit contact the NHS organisation that provided you with the test kit.

If you can't perform the test you should contact your NHS organisation's helpline.

**Coronavirus guidance and help:** If you have coronavirus (COVID-19) symptoms or have contracted coronavirus (COVID-19), please refer to NHS guidance online <a href="mailto:nhs.uk/">nhs.uk/</a> conditions/coronavirus-COVID-19

If you have symptoms of coronavirus (COVID-19) and your condition gets worse, or you do not get better after 7 days, use the NHS 111 online coronavirus service, **111.nhs.uk**. If you do not have internet access, call NHS 111. For a medical emergency dial 999.

Do not delay getting help if you are worried. Trust your instincts.

We are working with NHS Test and Trace to collect safety and performance data during the roll out of COVID-19 testing initiatives. Problems with this device can be reported directly to MHRA <a href="https://coronavirus-yellowcard.mhra.gov.uk/">https://coronavirus-yellowcard.mhra.gov.uk/</a>

# **Statutory reporting**

Record of testing sheet

Name: Staff number (if known): Department / Ward:				Job Role:		
				Gender:	Date of I	Birth:
				Home Postcode:		
	Date of test/s performed	Time test performed	Lot number of test strip	Result (recorded as positive, negative and invalid)	If invalid confirma- tion that a repeat test has been performed	Comments (e.g. problems or performance in use of device)
1						
2						
3						
4						
5						
6						
7						
8						
9						
10						
11						
12						
13						
14						
15						
16						1 1 1 1 1 1 1 1 1 1 1 1 1 1 1 1 1 1 1 1
17						
18						
19						 
20						
21						
22						
23						
24						1
25						